



# 2022 FEES & CHARGES ANALYSIS

Abstract

This report has been developed to provide Council with background information to assist them in setting the user fees and harges for various municipal services during the 2022 operating year.

Clark Holt Financial Services Manager

#### **Executive Summary**

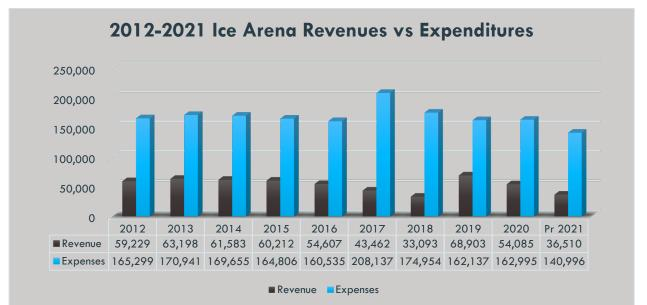
Council annually reveiws the fees and charges that are assessed by the Town for the services that it provides. This document is meant to provide Council with information to properly determine if the right rate is being assessed. Administration has compiled the actual and projected (PRJ) revenues and expenditures from the current and future year. The Directors from each department provided their recommendations on proposed rate changes based upon their review of the business case for each category and taking into consideration market realities of our region. If there are no graph data present, it is due to the difficulty in accurately determining true costs expensed in the provision of that service. Council is free to make any changes they feel are necessary to balance these recommendations with their desired services levels or the potential political implications of a decision.

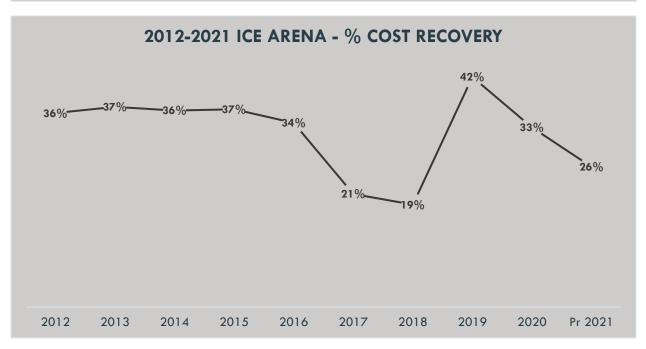
#### Table of Contents

| Executive Summary              | 2  |
|--------------------------------|----|
| Community Services             | 3  |
| Community Development Services | 10 |
| Corporate Services             | 13 |
| Operational Services           | 14 |

### **Community Services**

| Community Services - Arena        | 2021 Fee   | 2022 Fee    |
|-----------------------------------|------------|-------------|
| Rental Rates – per hour           |            |             |
| Local Youth Group                 | \$85       | <b>\$90</b> |
| Adult or 'Non-Local Youth' Group  | \$115      | \$125       |
| Westwind School                   | \$25/Flood | \$25/Flood  |
| Off Season Rental Rate – per hour |            |             |
| Groups & Private                  | \$50       | \$50        |
| Raymond Minor Sports Group        | \$25       | \$25        |
| Mezzanine in Arena                | \$25       | \$25        |



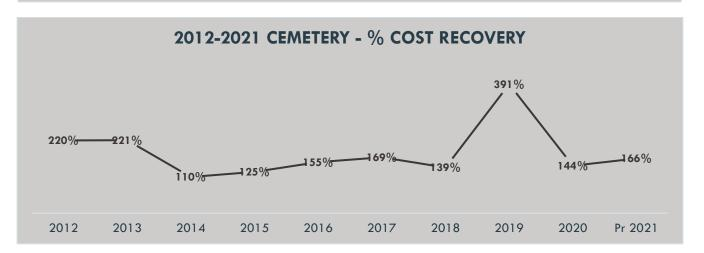


| Community Services – Campground  | 2021 Fee | 2022 Fee |
|--|----------|----------|
| No Services  |          |          |
| Daily  | \$10     | \$10     |
| Weekly   | \$65     | \$65     |
| Monthly  | \$250    | \$250    |
| Season (approx. May 15 <sup>th</sup> to October 15 <sup>th</sup> ) (No longer offered) | \$1,000  | N/A      |
| With Services  |          |          |
| Daily  | \$25     | \$25     |
| Weekly   | \$150    | \$150    |
| Monthly  | \$550    | \$600    |
| Season (approx. May 15 <sup>th</sup> to October 15 <sup>th</sup> ) (No longer offered) | \$2,200  | N/A      |

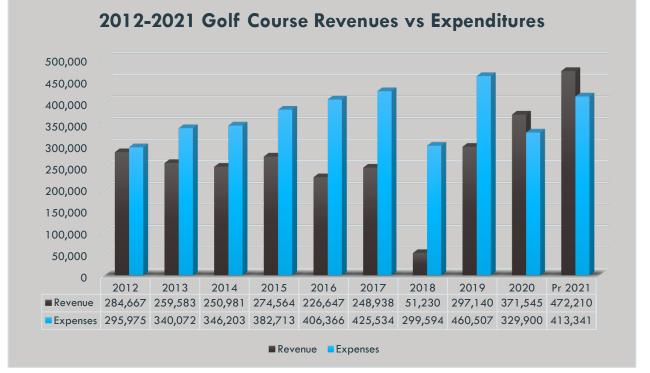
| Community Services – Cemetery   | 2021 Fee          | 2022 Fee          |
|---|-------------------|-------------------|
| Lot Prices  |                   |                   |
| Cemetery Marker Fee   | \$25              | \$25              |
| Cemetery Plot Purchase Price (includes perpetual care)                                      | \$850             | \$850             |
| Columbarium Niche Purchase Price (includes 1 <sup>st</sup> Open & Close and perpetual care) | \$1,000           | \$1,000           |
| Interment Rates (Opening & Closing)   |                   |                   |
| Interment Cost (during regular work hours)  | \$1,000           | \$1,000           |
| Interment Costs (after hours and on weekends) (Fri after 11am & Sat)                        | \$1,200           | \$1,200           |
| Interment Costs (Sundays & Holidays)  | \$2,200           | \$2,200           |
| Under 2 years of age Interment Rates (Opening & Closing)                                    |                   |                   |
| Interment Cost (during regular work hours)  | Free              | Free              |
| Interment Costs (after hours and on weekends (Fri after 11am & Sat)                         | \$425             | \$425             |
| Interment Costs (Sundays & Holidays)  | \$1,150           | \$1,150           |
| Cremation & Columbarium Rates (Opening & Closing)   |                   |                   |
| Cremation Opening and Closing (In Ground Plot)  |                   |                   |
| Interment Cost (during regular work hours)  | \$500             | \$500             |
| Interment Costs (after hours and on weekends) (Fri after 11am & Sat)                        | \$600             | \$600             |
| Interment Costs (Sundays & Holidays)  | \$1,100           | \$1,100           |
| Columbarium Niche   |                   |                   |
| 1 <sup>st</sup> Open and Close Regular hours  | Inc with purchase | Inc with purchase |
| 1 <sup>st</sup> Open and Close After hours and on weekends Fri after 11am & Sat)            | \$200             | \$200             |
| 1 <sup>st</sup> Open and Close Sundays & Holidays)  | \$400             | \$400             |
| Plaque Replacement  | \$125             | \$125             |
| 2 <sup>nd</sup> Open and Close (Regular hours)  | \$150             | \$150             |
| 2 <sup>nd</sup> Open and Close (After hours and Holidays)                                   | \$250             | \$250             |
| Disinterment  |                   |                   |
| Casket  | Double Regular    | Double Regular    |
|   | Fee for that day  | Fee for that day  |
| Cremation   | \$250             | \$250             |

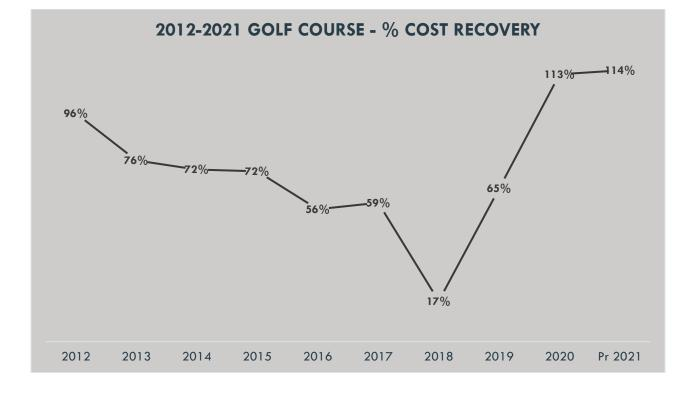






| Community Services – Golf Course  | 2021 Fee        | 2022 Fee        |
|---|-----------------|-----------------|
| Memberships & Passes (*receive a 10% discount if purchased before Jan 1st)  |                 |                 |
| Single Adult Membership 5 Day   | \$550           | \$580           |
| Single Adult Membership 7 Day   | \$770           | <b>\$810</b>    |
| Couple 5 Day Membership   | \$935           | \$975           |
| Couple 7 Day Membership   | \$1,320         | \$1,400         |
| 60+ Single Membership 5 Day   | \$465           | \$490           |
| 60+ Single Membership 7 Day   | \$650           | \$685           |
| 60+ Couple 5 Day Membership   | \$765           | \$800           |
| 60+ Couple 7 Day Membership   | \$1,115         | \$1,200         |
| Family Membership – includes 2 adult memberships and unlimited children under 18  | \$1,430         | \$1,500         |
| Post-Secondary Student Membership – Student ID required (25 years and younger)  | \$330           | \$330           |
| Junior Membership – 14 years and under (restricted times to golf – M-F 12:00 – 5:00 pm and Sat & Sun after 4:00 pm, unless playing with an adult) | \$125           | \$125           |
| Junior Membership – 15 – 18 years old (unrestricted)  | \$200           | \$200           |
| Green Fees  | 9/18 Holes      | 9/18 Holes      |
| Golf Weekdays – 9 holes   | \$18/\$30       | \$18/\$30       |
| Golf Weekends – 9 holes   | \$24\$/40       | \$24\$/40       |
| Punch Card (10 rounds of 9 holes)   | \$175           | \$175           |
| Footgolf Weekday (18 Holes only)  | \$15            | \$15            |
| Footgolf Weekend (18 Holes only)  | \$20            | \$20            |
| Footgolf Weekday Family (Up to 6 people) (18 Holes only)  | \$60            | \$60            |
| Footgolf Weekend Family (Up to 6 people) (18 Holes only)  | \$80            | \$80            |
| Cart Rental   |                 |                 |
| Cart Rental – 9 holes   | \$24/cart       | \$24/cart       |
| Cart Rental – Season (18 holes daily limit) 7 Day   | \$660           | \$660           |
| Cart Rental – Season (18 holes daily limit) 5 Day   | \$550           | \$550           |
| Seasonal Personal Golf Cart Trail fee   | \$110           | \$110           |
| Daily Personal Golf Cart Trail fee  | \$10            | \$10            |
| Driving Range   |                 |                 |
| Season Pass – 1 bucket per day (\$110)  | \$180/\$75 (Jr) | \$180/\$75 (Jr) |
| Punch Card (10) - 1 bucket per day  | \$60            | \$60            |
| 1 bucket  | \$7             | \$7             |
| Cart Storage (Season)   |                 |                 |
| Power Carts   | \$350           | \$350           |
| Gas Carts   | \$400           | \$400           |
| Golf Simulator  |                 |                 |
| Single General Membership – one month   | N/A             | <b>\$100</b>    |
| Couple Membership – one month   | N/A             | \$175           |
| Single General Membership – six months  | N/A             | \$500           |
| Couple Membership – six months  | N/A             | \$875           |
| General Drop-In – two-hour session  | N/A             | \$25            |

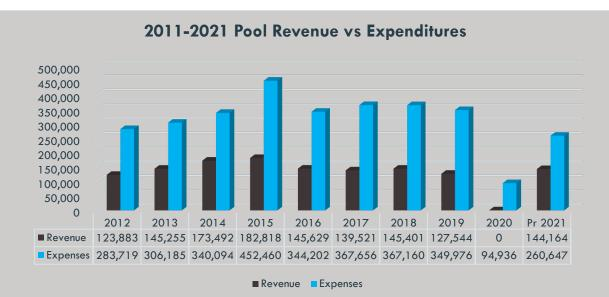




| Community Services - Pool   | 2021 Fee | 2022 Fee    |
|---|----------|-------------|
| Admissions  |          |             |
| Day Admission Ages 0-3  | Free     | Free        |
| Ages 4-17   | \$5      | \$5         |
| Adult 18+   | \$6      | \$6         |
| Family Rate   | \$20     | \$20        |
| Programs  |          |             |
| Lane Swim   | Age Rate | \$2 Drop In |
| Aqua Fit  | Age Rate | \$2 Drop In |
| Swim Lesson – per course  | \$45     | \$45        |
| Private Lesson – per course                                       | \$55     | \$55        |
| Passes & Rentals (receive 10% discount if purchased before Jun 1) |          |             |
| (Raymond Residents Only)  |          |             |
| Single Season Pass (\$94.50)                                      | \$105    | \$105       |
| Family Season Pass (\$207.00)                                     | \$230    | \$230       |
| Any Age - Punch Pass (10 swims)                                   | \$50     | \$50        |
| Pool Rental per hour (up to 200 people)*                          | \$160    | \$175       |
| Pool Rental per hour (201 to 300 people)                          | \$200    | N/A         |
| Pool Rental per hour (301+ people)                                | \$250    | N/A         |

\*For more than 200 people in a rental, charge a \$25/hour life-guard fee per 40 additional swimmers.

School may reserve the pool during the month of June at a lifeguard fee only. (\$20/hr./lifeguard)





| Community Services – VSP & Sports Fields                                    | 2021 Fee | 2022 Fee     |
|---|----------|--------------|
| Club Facility Rental Rates – per season                                     |          |              |
| Minor Baseball Association – per person                                     | \$15     | \$15         |
| Minor Softball Association – per person                                     | \$10     | \$10         |
| Minor Football Association – per person                                     | \$20     | \$20         |
| Minor Soccer Association – per person                                       | \$20     | \$20         |
| Minor Tennis Association – per person                                       | \$10     | \$10         |
| School Programs – per person  | NA       | NA           |
| Full Complex (4 Fields) 1/2 Day Rental                                      | \$600    | \$600        |
| Full Complex (4 Fields) Full Day Rental                                     | \$1,000  | \$1,000      |
| Individual Field per event (up to 3 hours)                                  | \$250    | \$250        |
| Individual Field per event (up to 8 hours w/ \$100 fee per additional hour) | \$400    | \$400        |
| Snow removal fee (charged when snow and ice is removed from field and/or    | N/A      | <b>\$150</b> |
| bleachers after normal business hours to accommodate an event)              |          |              |
| Cleaning fee (charged when user groups leave facility in need of cleaning)  | N/A      | <b>\$50</b>  |

| Community Development Services  | 2022 Fee                |  |
|---|-------------------------|--|
| Residential Development Permit Fee(s)   | Permitted Use           | Discretionary<br>Use OR Waiver                           |
| Single Family Dwelling  | \$100                   | Additional \$200   |
| Multi-Family Dwellings<br>Including Institutional Housing (the total number of units in the complex<br>will be used to determine the fee)<br>2-4 Units<br>4+ Units  | \$100<br>\$150          | Additional \$200<br>Additional \$200                     |
| New Secondary Suite (Defined in Land Use Bylaw as "Duplex")   | \$50                    | Additional \$200   |
| Addition of / or Renovation to: A Covered or Uncovered Deck, Attached<br>Garage or Detached Garage, Porch, Breezeway, Accessory Structure<br>(Shed) greater than 10m <sup>2</sup> (108ft <sup>2</sup> )   | \$50                    | Additional \$200   |
| First Accessory Structure (Shed) less than 10m <sup>2</sup> (108ft <sup>2</sup> )   | \$0                     | N/A  |
| Removal of Manufactured Home  | \$50                    | N/A  |
| Manufactured Home moved into a designated Manufacture Home Park or<br>Lot Zoned Manufacture Home Park (R-2)   | \$50                    | N/A  |
| Shipping Containers (Temporary)   |                         | \$50 + \$500<br>Deposit                                  |
| Commercial Development Permit Fee(s)  | Permitted Use           | Discretionary<br>Use OR Waiver                           |
| Change of Occupancy / Use   | \$50                    | Additional<br>\$200                                      |
| Commercial Buildings<br>$0-465.5m^{2} (5,000ft^{2})$<br>$465.5m^{2} - 1,858m^{2} (5,001ft^{2} - 20,000ft^{2})$<br>$1,858m^{2} + (20,001ft^{2} +)$   | \$100<br>\$200<br>\$400 | Additional \$200<br>Additional \$200<br>Additional \$200 |
| Industrial Development Permit Fee(s)  | Permitted Use           | Discretionary<br>Use OR Waiver                           |
| Change of Occupancy / Use   | \$50                    | Additional \$200   |
| Industrial Buildings<br>$0-465.5m^2 (0ft^2 - 5,000ft^2)$<br>$465.6m2 - 1,858m^2 (5,001ft^2 - 20,000ft^2)$<br>$1,858m^2 + (20,001ft^2 +)$  | \$100<br>\$200<br>\$400 | Additional \$200<br>Additional \$200<br>Additional \$200 |
| Institutional Development Permit Fee(s)   | Permitted Use           | Discretionary<br>Use OR Waiver                           |
| Change of Occupancy / Use   | \$50                    | Additional \$200   |
| Public Service Buildings such as: Churches, Schools, Auditoriums,<br>Community Halls, Fire Halls, Police Stations, Government Office<br>Buildings etc.<br>$0-929m^2 (0ft^2 - 10,000ft^2)$<br>$929.1m^2 - 1,858m^2 (10,001ft^2 - 20,000ft^2)$<br>$1,858m^2 + (20,001ft^2 +)$ | \$100<br>\$200<br>\$400 | Additional \$200<br>Additional \$200<br>Additional \$200 |

| 10

| Planning Fee(s)  | 2021 Fee                       | 2022 Fee                       |
|--|--------------------------------|--------------------------------|
| Compliance Certificate   | \$50                           | \$50                           |
| Land Use Bylaw Amendment (Including Land Use District Rezoning)  | \$800                          | \$800                          |
| Area Structure Plan Amendment  | \$800                          | \$800                          |
| Subdivision and Development Appeal Fee   | \$300                          | \$300                          |
| Additional / Miscellaneous Fee(s)  | 2021 Fee                       | 2022 Fee                       |
| Fences Requiring Permit / Waiver (Height or Location)  | \$160                          | \$250                          |
| Discretionary Use Permit   | \$160                          | \$250                          |
| Offsite Levy – for new development requiring connection to sewer or water charged per dwelling unit (See Bylaw No. 678-78)   | \$200                          | \$200                          |
| Water Meter – 1 each per dwelling unit – 5/8"  | \$700                          | \$700                          |
| Foundation Elevation / Grade Inspection Fee<br>- If Permit pulled by entity on TOR Qualified Builder List<br>- If Permit pulled by entity <b>NOT</b> on TOR Qualified Builder List | \$500<br>\$1,000               | \$500<br>\$1,000               |
| Refundable Landscape Deposit (for completing conditions of a permit including exterior finishes, landscaping, and driveway paving)   | \$2,500                        | \$2,500                        |
| Occupancy Permit <ul> <li>Regular Fee if submitted prior to occupancy</li> <li>Late Occupancy fee for applications submitted after occupancy has already commenced</li> </ul>      | \$0<br>\$500                   | \$0<br>\$500                   |
| Penalties and Enforcement  | 2021 Fee                       | 2022 Fee                       |
| Late Application Fee (Applications made after the development has commenced) Note: Max \$2,000   | Double<br>Permit Fee           | \$500                          |
| Land Use Bylaw Violations – Enforcement Notice Admin Fee<br>- 1 <sup>st</sup> Notice<br>- 2 <sup>nd</sup> Notice<br>- 3 <sup>rd</sup> Notice<br>- Notice of Stop Order             | \$0<br>\$200<br>\$400<br>\$600 | \$0<br>\$200<br>\$400<br>\$600 |

| Community Development – Community Centre Board<br>Room & Theatre      | 2021 Fee | 2022 Fee |
|---|----------|----------|
| Community Centre Board Room Rental Rates                              |          |          |
| Board Room Rental per hour  | \$30     | \$30     |
| Theatre Booking - Business Meetings                                   |          |          |
| Hourly Rate   | N/A      | N/A      |
| Four Hour Block   | \$75     | \$75     |
| Full Day  | \$150    | \$150    |
| Practice Time   | 1/2 rate | 1/2 rate |
| Theatre Booking - Charge at Door Events                               |          |          |
| Hourly Rate   | N/A      | N/A      |
| Four Hour Block   | \$75     | \$75     |
| Full Day  | \$150    | \$150    |
| Practice Time   | 1/2 rate | 1/2 rate |
| Theatre Booking - Free Events   |          |          |
| Hourly Rate   | N/A      | N/A      |
| Four Hour Block   | \$60     | \$60     |
| Full Day  | \$100    | \$100    |
| Practice Time   | 1/2 rate | 1/2 rate |
| Theatre Booking - Movie Events  |          |          |
| Full Day  | \$200    | \$200    |
| Theatre Booking – Westwind School Hourly Rates                        |          |          |
| Hourly Rate   | N/A      | N/A      |
| Four Hour Block   | \$60     | \$60     |
| Full Day  | \$100    | \$100    |
| Practice Time   | 1/2 rate | 1/2 rate |
| Special Production Rates – per production                             |          |          |
| Raymond School Rate & Show Choir                                      |          |          |
| Show Weeks  | \$300    | \$300    |
| Practice Weeks/3 days + rentals                                       | \$150    | \$150    |
| Raymond Playhouse Rates   | \$700    | \$700    |
| Raymond High School Band  | \$60     | \$60     |
| Additional Fees   | •        |          |
| Concession Equipment Rental - additional fee charged per day          | \$25     | \$25     |
| Digital Box Office - online ticket sales program charged per show day | \$15     | \$15     |
| Cleaning Fee/Penalty - as per theatre policy                          | \$75     | \$75     |

## **Corporate Services**

\_\_\_\_\_

| Administrative Services  | 2021 Fee | 2022 Fee     |
|--|----------|--------------|
| Paper Copy of Town Utility Bill                                      | \$2      | \$2          |
| Property Information Request (Assessment & Real Estate Companies)    | \$15     | \$15         |
| Freedom of Information and Protection of Privacy Information Request | \$25     | \$25         |
| Tax Certificates   | \$35     | \$35         |
| NSF Cheque   | \$45     | \$45         |
| Tax Notification   | \$100    | <b>\$120</b> |
| Land Rental Rate per acre per year                                   | \$75     | \$75         |
| Local Assessment Review Board (LARB) Complaint                       | \$50     | \$50         |
| Composite Assessment Review Board (CARB) Complaint                   | \$650    | \$650        |

| Business Licenses  | 2021 Fee      | 2022 Fee            |
|--|---------------|---------------------|
| Permitted Use & Business License (Community Resident)            | \$70          | \$70                |
| Discretionary Use Permit & Business License (Community Resident) | \$100         | \$100               |
| "Home Occupation 1" Business License                             | \$70          | \$70                |
| "Home Occupation 2" Business License                             | \$100         | \$100               |
| Annual Renewal of Approved Business License                      | \$70          | \$70                |
| Out of Town Business License (Non-Resident)                      | \$190         | \$190               |
| Hawker & Peddler License (Up to 4 Reps) (Daily / Yearly)         | \$200 / \$400 | \$200 / \$400       |
| Huckster – Resident (6 Week / Yearly)                            | \$25          | \$25 / <b>\$70</b>  |
| Huckster – Non-Resident (6 Week / Yearly)                        | \$50          | \$50 / <b>\$190</b> |
| Food Truck Resident (Daily / Yearly)                             | N/A           | \$15 / \$70         |
| Food Truck Non-Resident (Daily / Yearly)                         | N/A           | \$30 / \$190        |
| Food Truck Event (Town of Raymond Sponsored Event) per Event     | N/A           | \$70                |

| Bylaw Enforcement – Animal Licensing        | 2021 Fee | 2022 Fee    |
|---|----------|-------------|
| Annual Dog License (Spayed or Neutered)     | \$26     | \$26        |
| Annual Dog License (Not Spayed or Neutered) | \$52     | \$52        |
| Annual Vicious Dog License                  | \$100    | \$100       |
| Dog Fanciers License (Per Dog)              | \$55     | \$55        |
| Dog Fanciers Application Fee (One-time)     | \$100    | \$100       |
| Dog Tag Replacement                         | \$5      | \$5         |
| Impoundment Fine – First Offence            | \$100    | \$100       |
| Impoundment Fine – Second Offence           | \$200    | \$200       |
| Impoundment Fine – Third Offence            | \$400    | \$400       |
| Impoundment Fee per day                     | \$20     | \$20        |
| Animal Permits                              | \$65     | \$65        |
| Urban Hen License                           | N/A      | <b>\$30</b> |

| By law Enforcement – Tall Grass | 2021 Fee | 2022 Fee |
|---------------------------------|----------|----------|
| Trash Mowing Service – per hour | \$200    | \$200    |

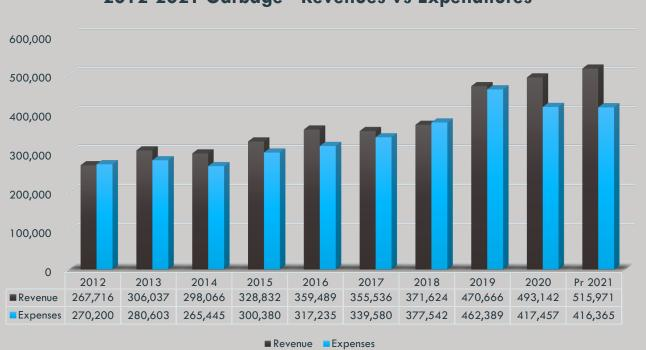
## **Operational Services**

| Solid Waste   | 2021 Fee | 2022 Fee |
|---|----------|----------|
| Monthly Collection Fee – Residential                                      | \$20.50  | \$21.50  |
| Monthly Reserve Fee – Residential   | \$6      | \$6      |
| Garbage bin – 98 litre waste bin replacement cost (first one is free)     | \$125    | \$125    |
| Service call for replacement of lids or wheels on 98 litre waste bins     | N/A      | \$25     |
| Monthly Collection Fee – Commercial*                                      | \$28     | N/A      |
| • Business Lite (up to 4.0 cubic meters picked up 2 times per week)       | N/A      | \$29.50  |
| • Business Heavy (up to 4.0 cubic meters picked up 5 times per week)      | N/A      | \$130    |
| Monthly Reserve Fee – Commercial  | \$7      | \$7      |
| Monthly Collection Fee – Institutional*                                   | \$122    | N/A      |
| • Institutional Lite (up to 4.0 cubic meters picked up 2 times per week)  | N/A      | \$130    |
| • Institutional Heavy (up to 4.0 cubic meters picked up 5 times per week) | N/A      | \$225    |
| Monthly Reserve Fee – Institutional                                       | \$9      | \$9      |
| Clean Up Day Collection Fee – per collection                              | \$25     | \$25     |
| White Goods Fee – per item containing Freon                               | \$35     | \$40     |

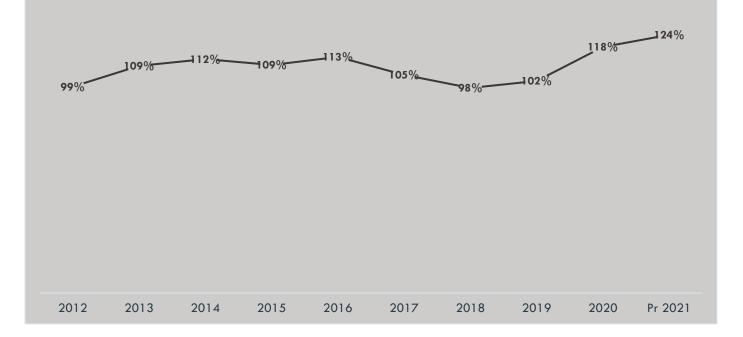
\*Anything that does not fit into these categories would be considered a special rate category and would be tailored and billed accordingly.

\_\_\_\_\_

\_\_\_\_\_



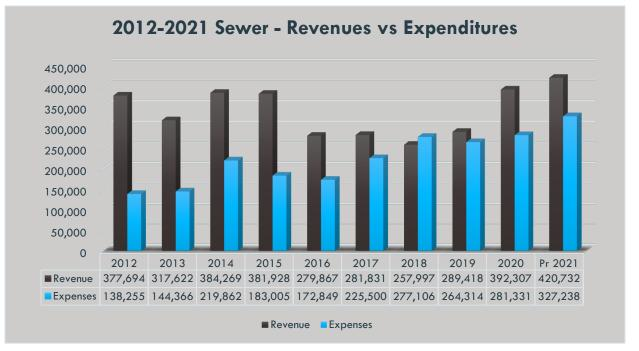
## 2012-2021 GARBAGE - % COST RECOVERY

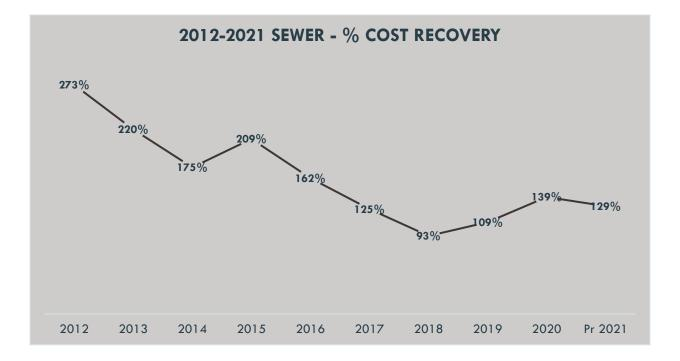


### 2012-2021 Garbage - Revenues vs Expenditures

15

| Wastewater   | 2021 Fee     | 2022 Fee  |
|--|--------------|---|
| Monthly Collection Fee – Residential   | \$15         | \$15  |
| Monthly Reserve Fee – Residential  | \$6          | \$6   |
| Monthly Collection Fee – Commercial  | \$28         | \$28  |
| Monthly Reserve Fee – Commercial   | \$7          | \$7   |
| Monthly Collection Fee – Institutional   | \$122        | \$122   |
| Monthly Reserve Fee – Institutional  | \$9          | \$9   |
| Monthly Collection Fee – Rural Wastewater*   | \$30         | \$30  |
| Monthly Reserve Fee – Rural Wastewater*  | \$6          | \$6   |
| New Wastewater Service Fee – 4" line   | As per quote | As per quote  |
| Daily Sewer Snake Rental   | N/A          | \$55  |
| Dumping of Bulk Waste Water at Lift Station or Lagoon (billed per load)                            | N/A          | \$250   |
| Sewer Inspection – Chamber Service Call I (damaged lid)  | N/A          | Market value<br>of lid at time of<br>call + \$50<br>service fee     |
| Sewer Inspection – Chamber Service Call II (damaged flapper)                                       | N/A          | Market value<br>of flapper at<br>time of call +<br>\$50 service fee |
| Sewer Inspection – Chamber Service Call III (broken inspection chamber resulting in sewer back-up) | N/A          | All costs<br>incurred by the<br>Town to clear<br>obstruction        |





| Water & Raw Water   | 2021 Fee                   | 2022 Fee                   |
|---|----------------------------|----------------------------|
| Monthly Distribution Fee – Residential                        | \$22                       | \$22                       |
| Monthly Reserve Fee – Residential                             | \$5                        | \$5                        |
| Monthly Consumption Fee – Residential (per cubic meter)       | \$0.96                     | \$0.96                     |
| Monthly Distribution Fee – Commercial                         | \$28                       | \$28                       |
| Monthly Reserve Fee – Commercial                              | \$7                        | \$7                        |
| Monthly Consumption Fee – Commercial (per cubic meter)        | \$0.96                     | \$0.96                     |
| Monthly Distribution Fee – Institutional                      | \$122                      | \$122                      |
| Monthly Reserve Fee – Reserve                                 | \$9                        | \$9                        |
| Monthly Consumption Fee – Institutional (per cubic meter)     | \$0.96                     | \$0.96                     |
| Monthly Distribution Fee – Rural Residential                  | \$52                       | \$52                       |
| Monthly Reserve Fee – Rural                                   | \$5                        | \$5                        |
| Monthly Consumption Fee – Rural Residential (per cubic meter) | \$0.96                     | \$0.96                     |
| Monthly Distribution Fee – Rural Residential (No Meter)       | \$66                       | \$66                       |
| Monthly Consumption Fee – Raw Water (Residential)             | \$14                       | \$14                       |
| Monthly Consumption Fee – Raw Water (Institutional)           | \$40                       | \$40                       |
| Bulk Water Fee (per cubic meter)                              | \$3.25                     | \$3.25                     |
| Water Turn-On Fee (regular working hours)                     | \$75                       | \$50                       |
| Water Turn-Off Fee (regular working hours)                    | \$75                       | \$50                       |
| Water Turn-On Fee (after hours)                               | \$75                       | \$125                      |
| Water Turn-Off Fee (after hours)                              | \$75                       | \$125                      |
| New Water Service Fee - 3/4" line                             | \$700 for meter/pit        | \$700 for meter            |
|   | Connection As per<br>quote | Connection As per<br>quote |
| New Water Service Fee – Rural Property                        | Moratorium                 | Moratorium                 |
|   |                            |                            |

